

ALBERTSON'S 1855 12th Ave NW, Ardmore, OK 73401 5.00% Cap Rate | New Construction



KLINT LEWIS Director of Brokerage M 512.630.9758 KLewis@EmbreeGroup.com



### **DISCLAIMER & CONFIDENTIALITY**

The information contained herein is proprietary and strictly confidential. It is intended to be reviewed only by the party receiving it from the Embree Group of Companies (Embree Group) and should not be made available to any other person or entity without the written consent of the Embree Group (the Embree Group collectively refers to Embree Capital Markets Group, Inc., Embree Asset Group, Inc., Embree Healthcare Group, Inc., and Embree Construction Group, Inc.). This brochure has been prepared to provide summary information to prospective investors and to establish a preliminary level of interest in establishing an investment relationship with the Embree Group, which may or may not include the sale or purchase of any specific property referenced herein. Several Embree Group employees are licensed real estate agents and brokers in various states. The information contained herein is not a substitute for a thorough due diligence investigation. The Embree Group has supplied information in this brochure from sources we believe are reliable; however, all potential Buyers and Investors must take appropriate measures to investigate and verify the income and expenses for any specific property, the future projected financial performance of any specific property, the size and square footage of any specific property and its improvements, the presence or absence of contaminating substances, PCB's or asbestos, the compliance with State and Federal regulations, the physical condition of the improvements thereon, or the financial condition or business prospects of any tenant or any tenant's plans or intentions to continue its occupancy of any specific property. The Embree Group reserves the right to withdraw this solicitation at any time without prior notice. The information contained herein is based upon sources deemed to be reliable, but the accuracy of the information is not guaranteed, nor should the information contained herein be considered all inclusive. Statements contained herein which involve matters of opinion, whether or not identified to be that only, are not representations of fact. The price and terms of this offering may be subject to change at any time. The Embree Group is not affiliated with, sponsored by, or endorsed by any commercial tenant or lessee identified in this marketing package. The presence of any corporation's logo or name is not intended to indicate or imply affiliation with, or sponsorship or endorsement by, said corporation of the Embree Group, its affiliates or subsidiaries, or any agent, product, or commercial listing of The Embree Group, and is solely included for the purpose of proving tenant lessee information about this listing to prospective customers.

Embree affiliates have an ownership interest in the subject property.


/arious images fromFreepik.com and Icon Images from Flaticon.com



### TABLE OF CONTENTS

01	Executive Summary	Property & Lease Details	4
		Area Overview	5
		Company Overview	6
02	Maps & Aerials	Site Plan	7
		Surrounding Aerial	8
		Drone Photos	9
		Location	10
		Location Aerial	11
		Local Context	12
03	Analytics	Demographic Analysis	13







#### EXCLUSIVELY OFFERED BY



#### **KLINT LEWIS**

Director of Brokerage Embree Capital Markets Group, Inc. M 512.630.9758 KLewis@EmbreeGroup.com PROPERTY & LEASE DETAILS



### THE OFFERING

Address	
---------	--

Tenant Guarantor Ardmore, OK 73401 Albertson's, LLC Corporate

1855 12th Ave NW,

### SITE DESCRIPTION

Year Built Building SF Lot Size

2025 50,751 Sq. Ft. 4.73 Acres

### INVESTMENT SUMMARY

Asset Class

Ownership Interest Monthly Rent Rent Commencement Lease Expiration Lease Term Lease Type Renewal Options Lease Escalations ROFR Estoppel CAM Single-Tenant, Net-Lease Grocery Fee Simple \$75,830.45 2.26.2025 2.28.2045 20-Years NNN (Roof & Structure) Seven, 5-Years 5% Every 5-Years 30-Day 30-Day Turnaround Reimbursement to Landlord





BUILDING SQ FT **50,751 SQ FT**.





# AREA OVERVIEW

ARDMORE, OK

Ardmore, Oklahoma is a vibrant city located in southern Oklahoma, roughly equidistant between Dallas, Texas, and Oklahoma City. As the county seat of Carter County, Ardmore serves as a regional hub for culture, commerce, and industry. Founded in the late 19th century, Ardmore has grown into a city known for its blend of historic charm and modern amenities. The city's location along major transportation routes, including Interstate 35, has made it a key player in regional trade and logistics.

As of the latest estimates, Ardmore has a population of approximately 25,000 residents. This diverse community enjoys a blend of urban and rural lifestyles, contributing to a welcoming and tight-knit atmosphere. The median household income in Ardmore is around \$45,000. While this figure reflects a moderate economic profile, the cost of living in Ardmore is relatively low, making it an affordable place for families and individuals alike. The income distribution also highlights a mix of economic brackets, with opportunities for both blue-collar and white-collar employment.

Ardmore's strategic location along I-35 makes it a bustling center for retail and services. The city's shopping centers, restaurants, and entertainment venues draw visitors from surrounding areas, boosting the local economy.

Ardmore boasts a range of educational institutions, from primary schools to higher education facilities like the University Center of Southern Oklahoma. Culturally, the city offers a variety of attractions, including museums, theaters, and annual events that celebrate the area's rich heritage.

Ardmore, Oklahoma, stands out as a dynamic and multifaceted city. With a balanced mix of industries, a diverse population, and a strong sense of community, Ardmore continues to thrive and evolve, making it a great place to live, work, and visit.



## COMPANY OVERVIEW\_



#### **Company Summary**

Headquarters: Boise, ID

Employees: 290,000

Fiscal 2023 Net Sales: \$78.5 Billion

Stores: 2,270+





Albertsons Companies, Inc., is one of the largest food and drug retailers in the United States, known for its wide-ranging portfolio of supermarket brands, extensive workforce, and commitment to both customer satisfaction and innovation in retail. Founded in 1939 and headquartered in Boise, Idaho, Albertsons operates a vast network of around 2,270 stores spread across 34 states and the District of Columbia. The company's reach extends through a variety of popular supermarket banners, including Safeway, Vons, Jewel-Osco, Acme, Shaw's, Tom Thumb, and Randalls, among others. This network of well-known brands has enabled Albertsons to cultivate a robust customer base and a loyal following in various regions across the country.

As of fiscal year 2023, Albertsons employed approximately 290,000 people, making it one of the largest private employers in the retail sector. Its dedicated workforce supports operations not only in physical stores but also in its growing digital channels, reflecting Albertsons' commitment to serving customers across multiple platforms. In fiscal 2023, the company achieved strong financial results, with total and net sales amounting to an impressive \$78.5 billion. This level of revenue underscores Albertsons' ability to remain competitive in the dynamic grocery market, where it contends with industry giants such as Walmart, Kroger, and Amazon's Whole Foods. Albertsons' performance in 2023 was driven by a blend of in-store sales, expanded e-commerce options, and targeted investments in customer-centric technology, all aimed at creating a seamless shopping experience for consumers.

A cornerstone of Albertsons' 2025 strategy is to modernize its stores, creating environments that are both functional and inviting. These upgrades are likely to include revamped store layouts, enhanced fresh food sections, and an increased emphasis on health and wellness products. The company is also focused on making strides in sustainability, an area that resonates strongly with today's eco-conscious consumers. Albertsons plans to incorporate more sustainable practices across its operations, from reducing plastic waste and minimizing food waste to sourcing products from responsible suppliers and improving energy efficiency in its stores.

In addition, Albertsons is advancing its loyalty programs, aiming to provide more personalized offerings and targeted discounts based on customer preferences. Through the integration of data analytics, the company seeks to better understand and respond to customer behavior, ensuring that promotions, rewards, and product recommendations are tailored to individual needs. By enhancing its loyalty programs, Albertsons hopes to foster stronger connections with its customers, increasing retention and providing added value to its shoppers.


Albertsons' 2025 strategy reflects a holistic approach to growth, focusing on meeting consumer needs while staying adaptable to an evolving retail landscape. Its investments in technology, store improvements, sustainability, and loyalty programs position Albertsons to not only maintain its competitive edge but also lead in a grocery market increasingly shaped by digital innovation and consumer demand for convenience and environmental responsibility. Through these initiatives, Albertsons aims to create a resilient and modern retail model that can continue to thrive in the years to come.

## SITE PLAN

Albertsons



## DRONE PHOTOS



### SURROUNDING AERIAL



02

# LOCATION

02



## LOCATION AERIAL

#### **MARKET STREET 12TH AVE**

Multi-Anchor Retail Development \$800,000,000 in Trade Area Annual Retail Sales Trade Area Population of 350,351 people .50 Miles from US-Interstate 35 on Off Ramp



SHOPS AT ARDMORE

230,470 GLA. 91% Occupied; 82% of which are National Tenants. Trade Area Population of 350,351 people Major Retail Corridor.

14,137 VPD 15,033 VPD



5,973 VPD

erceS

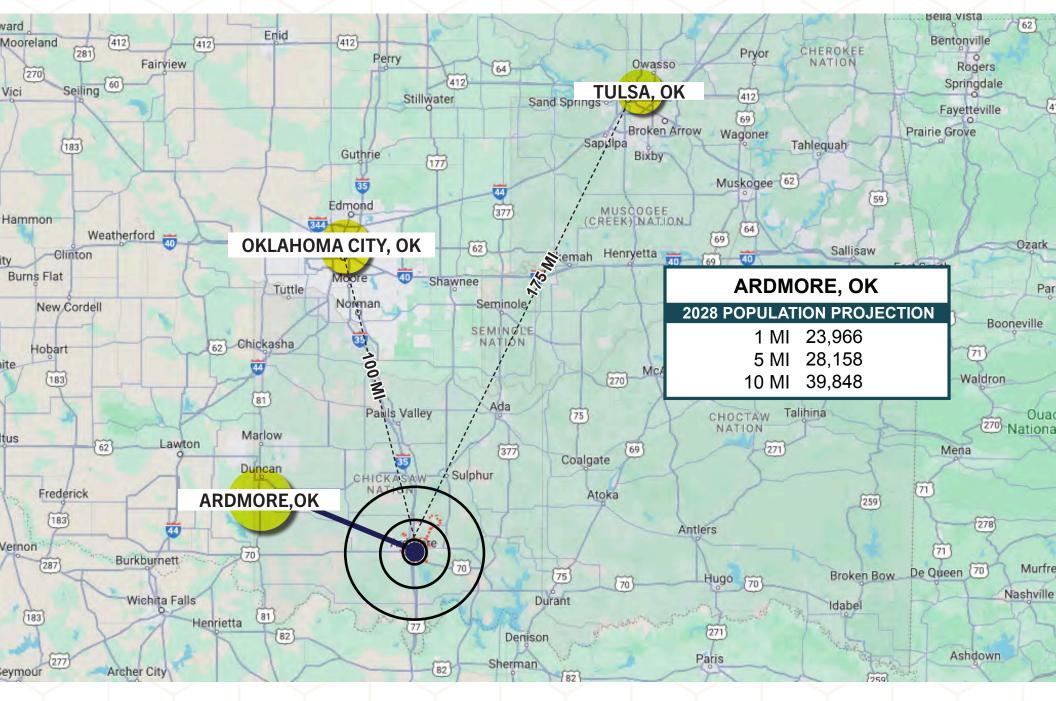
re mor

Com

Ardmore Public Library

11 ALBERTSON'S

# LOCAL CONTEXT



ARDMORE, OK

**DEMOGRAPHIC ANALYSIS** 







POPULATION	1 MILE	5 MILES	10 MILES
2028 Projection	23,966	28,158	39,848
2023 Estimate	23,875	28,012	39,599
2028 Projection	9,626	11,219	15,634
2023 Estimate	9,590	11,162	15,536
S AVG. HOUSEHOLD INCOM	ΛE		
Average Household Incom	<b>e</b> \$62,636	\$64,985	\$68,435
Less than \$25,000	2,296	2,572	3,343
\$25,000 - \$50,000	2,771	3,120	4,050
\$50,000 - \$75,000	1,837	2,128	3,103
\$75,000 - \$100,000	1,061	1,262	1,763
\$100,000 - \$125,000	792	952	1,361
\$125,000 - \$150,000	288	420	767
\$150,000 - \$200,000	264	368	681
More than \$200,000	281	340	468







KLINT LEWIS Director of Brokerage M 512.630.9758 KLewis@EmbreeGroup.com